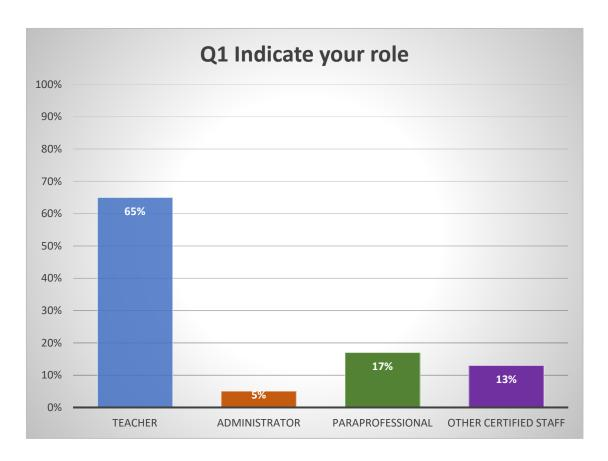
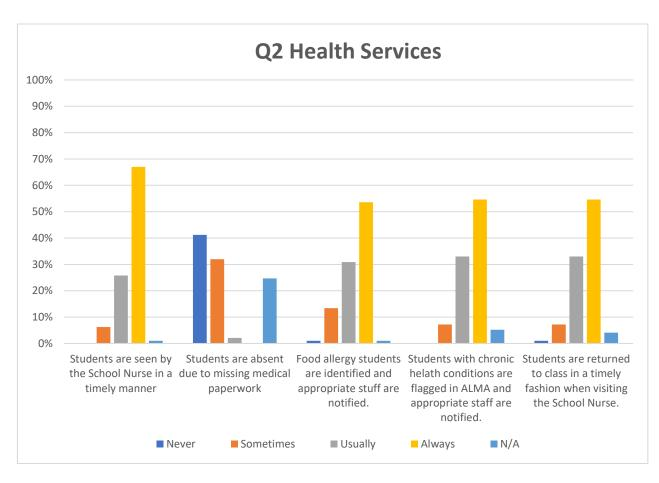
## **Pupil Personnel Service Needs Assessment**

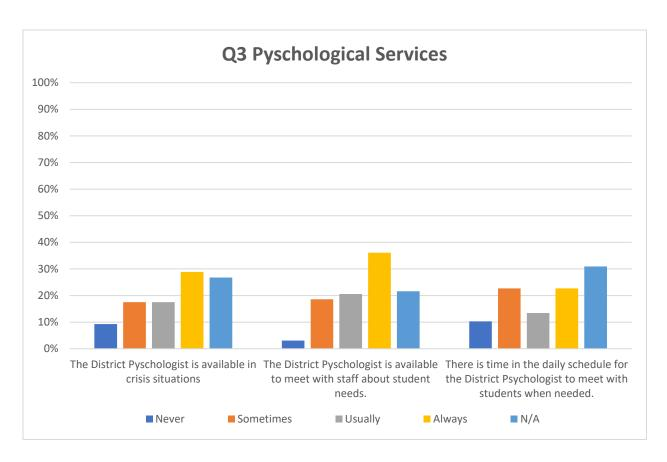
2023-24 School Year



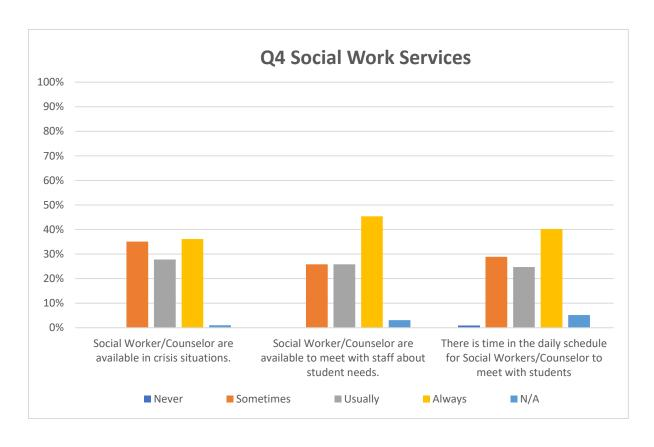
ANSWER CHOICES	RESPONSES	
Teacher	65%	63
Administrator	5%	4
Paraprofessional	17%	16
Other Certified Staff	13%	13
TOTAL		97



Questions relate to the Health Services provided to students in your building.	NEVER	SOMETIMES	USUALLY	ALWAYS	NOT APPLICABLE	TOTAL
Students are seen by the School Nurse in a timely manner	0.00%	6.2% 6	25.8% 25	67% 65	1% 1	97
Students are absent due to missing medical paperwork	41.2% 40	32% 31	2.1%	0.00%	24.7% 24	97
Food allergy students are identified, and appropriate stuff are notified.	1%	13.5% 13	30.9% 30	53.60% 52	1% 1	97
Students with chronic health conditions are flagged in ALMA and appropriate staff are notified.	0.00%	7.2% 7	33% 32	54.60% 53	5.2% 5	97
Students are returned to class in a timely fashion when visiting the School Nurse.	1% 1	7.2% 7	33% 32	54.60% 53	4.20% 4	97



Questions relate to the Psychological Services provided to students in your building.	NEVER	SOMETIMES	USUALLY	ALWAYS	NOT APPLICABLE	TOTAL
The District Pyschologist is available in crisis situations	9.30% 9	17.50% 17	17.50% 17	28.90% 28	26.80% 26	97
The District Pyschologist is available to meet with staff about student needs.	3.10%	18.60% 18	20.60%	36.10% 35	21.60% 21	97
There is time in the daily schedule for the District Psychologist to meet with students when needed.	10.30%	22.70% 22	13.40% 13	22.70% 22	30.90% 30	97



Questions relate to the Social Work Services provided to students in your building.	NEVER	SOMETIMES	USUALLY	ALWAYS	NOT APPLICABLE	TOTAL
Social Worker/Counselor are available in crisis situations.	0.00% 0	35.10% 34	27.80% 27	36.10% 35	1% 1	97
Social Worker/Counselor are available to meet with staff about student needs.	0.00%	25.80% 25	25.80% 25	45.30% 44	3.10%	97
There is time in the daily schedule for Social Workers/Counselor to meet with students	1% 1	28.90% 28	24.70% 24	40.20% 39	5.20% 5	97